

# **DELIGHT LOLLIPOP ROUND RECESSED**

|      | ~ | _ | ^ | $\sim$ | ~ |   |
|------|---|---|---|--------|---|---|
| - 11 | - | • | 6 | ч      | • | _ |
|      |   |   |   |        |   |   |

base number

| Color       | Finishes  |
|-------------|-----------|
| Temperature | (Diamond) |

1.To build a product code in our configurator select the specify button on the base model # product page

2. To build a manual product code on this datasheet choose from the options listed below in blue font and add the suffix to the base model #

#### **GENERAL**

| Series: Delight                   |  |
|-----------------------------------|--|
| Subseries: Delight Lollipop Round |  |
| Brand: Prolicht                   |  |
| Division: Architectural           |  |
| Mounting Type: Recessed           |  |
| Mounting Location: Wall           |  |
| Subcategory: Step Light           |  |

| Mounting Location: Wall   |
|---|
| Subcategory: Step Light   |
| PHYSICAL  |
| Shape: Round  |
| Diameter (mm): 55   |
| Diameter (in): 2 <sup>3</sup> / <sub>16</sub>                             |
| Depth (mm): 35  |
| Depth (in): 1 <sup>3</sup> / <sub>8</sub>                                 |
| Ceiling Thickness (mm): 10 / 15   |
| Min. Recessing Depth (mm): 40   |
| Min. Recessing Depth (in): 1 % 16   |
| Light Distribution: Asymmetric  |
| Weight (kg): 0.11   |
| Weight (lbs): 0.25  |
| Finture Finish CCD / DIO/ / CMI / CDV / HAD / LAC / HET / ITA / DHA / DHD |

Fixture Finish: SSR / BKV / CWI / CRY / HAB / LAG / UFT / ITA / RUA / RUR / MIC / FTG / MYG / TWT / LOD / PUS / FRO / FUP / KIA / POP / BLS / SPG / MEY / GOH / GUM / CHC / COM / ABZ / JAG / OBR / MOS / ROR

Fixture Material: Aluminum

Cut-out Measurements: N50mm / 1 15/16"

#### **ELECTRICAL**

Lamp Type: LED (Zhaga Standard)

Input Wattage (W): 2.2

Total Output Wattage (W): 2

Dimming: 0-10V Dimming / Phase Dimming (120Vac Only)

Driver Included: No

Driver Location: Remote

Driver Type: Constant Current - 120 / 277Vac

Input Voltage (V): 120 - 277 Constant Current (MA): 700

Number of LEDs: 1

Color Temperature (°K): 2700 / 3000 / 4000

Max. Delivered Lumen (lm): 80 / 80 / 90

CRI: >90 CRI


Lamp Life (hrs): 50000

#### OPTICAL

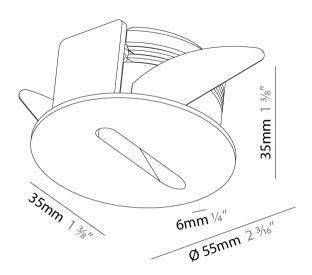
### **RATINGS AND CERTIFICATIONS**

Certified By: Certified for North American Standards

IP rating: IP20







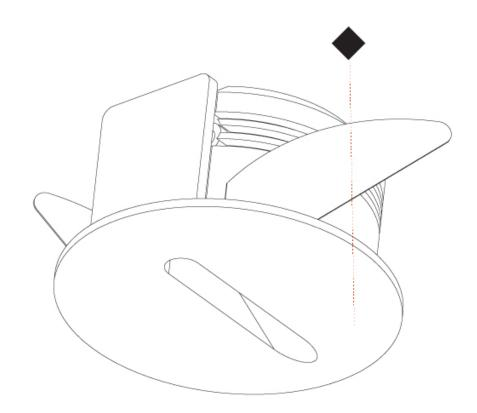




# **DELIGHT LOLLIPOP ROUND RECESSED**

A35692-

| PROJECT   |  |
|-----------|--|
| ТҮРЕ      |  |
| SPECIFIER |  |
| QUANTITY  |  |
| DATE      |  |







# **DELIGHT LOLLIPOP ROUND WIDE RECESSED**

| А3 | 5693 | 3-  | -     |
|----|------|-----|-------|
|    |      | C 1 | F-1 - |

| ase number | Color       | Finishes  |
|------------|-------------|-----------|
|            | Temperature | (Diamond) |

1.To build a product code in our configurator select the specify button on the base model # product page

2. To build a manual product code on this datasheet choose from the options listed below in blue font and add the suffix to the base model #

#### **GENERAL**

| Series: Delight                        |  |
|--|--|
| Subseries: Delight Lollipop Round Wide |  |
| Brand: Prolicht                        |  |
| Division: Architectural                |  |
| Mounting Type: Recessed                |  |
| Mounting Location: Wall                |  |
| Subcategory: Step Light                |  |

| Mounting Location: Wall  |
|--|
| Subcategory: Step Light  |
| PHYSICAL   |
| Shape: Round   |
| Diameter (mm): 55  |
| Diameter (in): $2\frac{3}{16}$   |
| Depth (mm): 35   |
| Depth (in): $1\frac{3}{8}$   |
| Min. Recessing Depth (mm): 40  |
| Min. Recessing Depth (in): 1 % 16  |
| Light Distribution: Asymmetric   |
| Weight (kg): 0.11  |
| Weight (lbs): 0.25   |
| Fixture Finish: SSR / BKV / CWI / CRY / HAB / LAG / UFT / ITA / RUA / RUR MIC / ETG / MYG / TWT / I OD / PIJS / FRO / EUR / KIA / POP / RI S / SPG / |

MEY / GOH / GUM / CHC / COM / ABZ / JAG / OBR / MOS / ROR

Fixture Material: Aluminum

#### **ELECTRICAL**

Lamp Type: LED (Zhaga Standard) Input Wattage (W): 2.2 Total Output Wattage (W): 2 Dimming: 0-10V Dimming / Phase Dimming (120Vac Only) Driver Included: No Driver Location: Remote

Driver Type: Constant Current - 120 / 277Vac Input Voltage (V): 120 - 277

Constant Current (MA): 700

Number of LEDs: 1 Color Temperature (°K): 2700 / 3000 / 4000

Max. Delivered Lumen (lm): 150 / 160 / 170


CRI: >90 CRI Lamp Life (hrs): 50000


#### OPTICAL

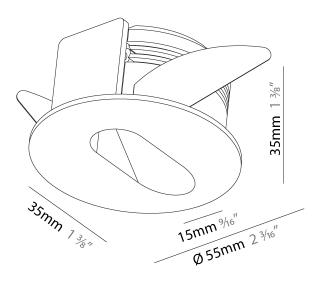
#### **RATINGS AND CERTIFICATIONS**

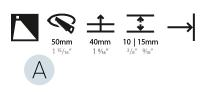
Certified By: Certified for North American Standards

IP rating: IP20







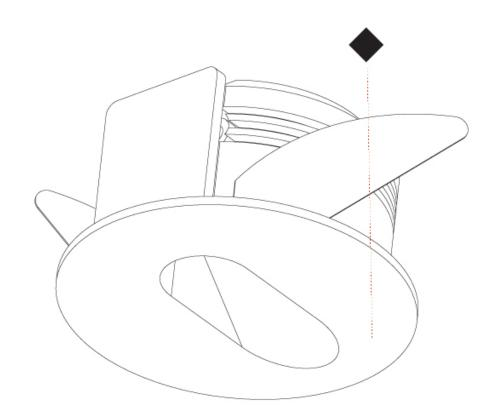




# **DELIGHT LOLLIPOP ROUND WIDE RECESSED**

A35693-

| PROJECT   |  |  |
|-----------|--|--|
| ГҮРЕ      |  |  |
| SPECIFIER |  |  |
| YTITNAUQ  |  |  |
| DATE      |  |  |
|           |  |  |







# **DELIGHT LOLLIPOP SQUARE RECESSED**

| Δ | 3 | 5 | 6 | q | 4- |
|---|---|---|---|---|----|
|   |   |   |   |   |    |

base number

Temperature (Diamond)

1.To build a product code in our configurator select the specify button on the base model # product page

2. To build a manual product code on this datasheet choose from the options listed below in blue font and add the suffix to the base model #

#### **GENERAL**

| Series: Delight                    |  |
|------------------------------------|--|
| Subseries: Delight Lollipop Square |  |
| Brand: Prolicht                    |  |
| Division: Architectural            |  |
| Mounting Type: Recessed            |  |
| Mounting Location: Wall            |  |
| Subcategory: Step Light            |  |

| Division: Architectural  Mounting Type: Recessed  Mounting Location: Wall  Subcategory: Step Light  PHYSICAL  Shape: Square  Length (mm): 53  Length (in): 2½,6  Height (mm): 53  Depth (mm): 35  Height (in): 2½,6  Depth (in): 1¾,6  Depth (in): 1¾,6  Light Distribution: Asymmetric  Weight (kg): 0.11  Weight (lbs): 0.25  Fixture Finish: SSR/BKV/CWI/CRY/HAB/LAG/UFT/ITA/RUA/RUR/MIC/FTG/MYG/TWT/LOD/PUS/FRO/FUP/KIA/POP/BLS/SPG/                               |                                   |
|--|-----------------------------------|
| Mounting Location: Wall Subcategory: Step Light  PHYSICAL Shape: Square Length (mm): 53 Length (in): 2 ½,6 Height (mm): 53 Depth (mm): 35 Height (in): 2 ½,6 Depth (in): 1 ¾,6 Depth (in): 1 ¾,6 Light Distribution: Asymmetric Weight (kg): 0.11 Weight (lbs): 0.25 Fixture Finish: SSR / BKV / CWI / CRY / HAB / LAG / UFT / ITA / RUA / RUR /   | Division: Architectural           |
| Subcategory: Step Light  PHYSICAL  Shape: Square  Length (mm): 53  Length (in): $2\frac{1}{1_{16}}$ Height (mm): 53  Depth (mm): 35  Height (in): $2\frac{1}{1_{16}}$ Depth (in): $2\frac{1}{1_{16}}$ Depth (in): $1\frac{3}{1_{16}}$ Min. Recessing Depth (mm): 40  Min. Recessing Depth (in): $1\frac{3}{1_{16}}$ Light Distribution: Asymmetric  Weight (kg): 0.11  Weight (lbs): 0.25  Fixture Finish: SSR / BKV / CWI / CRY / HAB / LAG / UFT / ITA / RUA / RUR / | Mounting Type: Recessed           |
| PHYSICAL Shape: Square Length (mm): 53 Length (in): 2 ½,6 Height (mm): 53 Depth (mm): 35 Height (in): 2 ½,6 Depth (in): 1 ¾,6 Depth (in): 1 ¾,6 Min. Recessing Depth (mm): 40 Min. Recessing Depth (in): 1 ¾,6 Light Distribution: Asymmetric Weight (kg): 0.11 Weight (lbs): 0.25 Fixture Finish: SSR / BKV / CWI / CRY / HAB / LAG / UFT / ITA / RUA / RUR /   | Mounting Location: Wall           |
| Shape: Square  Length (mm): 53  Length (in): $2^{1}/_{16}$ Height (mm): 53  Depth (mm): 35  Height (in): $2^{1}/_{16}$ Depth (in): $1^{3}/_{8}$ Min. Recessing Depth (mm): 40  Min. Recessing Depth (in): $1^{3}/_{16}$ Light Distribution: Asymmetric  Weight (kg): 0.11  Weight (lbs): 0.25  Fixture Finish: SSR / BKV / CWI / CRY / HAB / LAG / UFT / ITA / RUA / RUR /   | Subcategory: Step Light           |
| Length (mm): 53 Length (in): $2^{1}/_{16}$ Height (mm): 53 Depth (mm): 35 Height (in): $2^{1}/_{16}$ Depth (in): $1^{3}/_{6}$ Min. Recessing Depth (in): $1^{9}/_{16}$ Light Distribution: Asymmetric Weight (kg): $0.11$ Weight (lbs): $0.25$ Fixture Finish: SSR / BKV / CWI / CRY / HAB / LAG / UFT / ITA / RUA / RUR /   | PHYSICAL                          |
| Length (in): $2\frac{1}{1_{16}}$ Height (mm): 53 Depth (mm): 35 Height (in): $2\frac{1}{1_{16}}$ Depth (in): $1\frac{3}{8}$ Min. Recessing Depth (im): $40$ Min. Recessing Depth (in): $1\frac{9}{1_{16}}$ Light Distribution: Asymmetric Weight (kg): $0.11$ Weight (lbs): $0.25$ Fixture Finish: SSR / BKV / CWI / CRY / HAB / LAG / UFT / ITA / RUA / RUR /   | Shape: Square                     |
| Height (mm): 53  Depth (mm): 35  Height (in): $2\frac{1}{16}$ Depth (in): $1\frac{3}{6}$ Min. Recessing Depth (in): $1\frac{9}{16}$ Min. Recessing Depth (in): $1\frac{9}{16}$ Light Distribution: Asymmetric  Weight (kg): 0.11  Weight (lbs): 0.25  Fixture Finish: SSR / BKV / CWI / CRY / HAB / LAG / UFT / ITA / RUA / RUR /  | Length (mm): 53                   |
| Depth (mm): 35 Height (in): $2\frac{1}{1_{6}}$ Depth (in): $2\frac{1}{1_{6}}$ Depth (in): $1\frac{3}{8}$ Min. Recessing Depth (mm): 40 Min. Recessing Depth (in): $1\frac{9}{1_{16}}$ Light Distribution: Asymmetric Weight (kg): 0.11 Weight (lbs): 0.25 Fixture Finish: SSR / BKV / CWI / CRY / HAB / LAG / UFT / ITA / RUA / RUR /  | Length (in): 2 ½                  |
| Height (in): 2 $\frac{1}{4}$ <sub>16</sub> Depth (in): 1 $\frac{3}{8}$ Min. Recessing Depth (imn): 40  Min. Recessing Depth (in): 1 $\frac{9}{4}$ <sub>16</sub> Light Distribution: Asymmetric  Weight (kg): 0.11  Weight (lbs): 0.25  Fixture Finish: SSR / BKV / CWI / CRY / HAB / LAG / UFT / ITA / RUA / RUR /   | Height (mm): 53                   |
| Depth (in): 1 $\frac{3}{4}$ <sub>8</sub> Min. Recessing Depth (mm): 40  Min. Recessing Depth (in): 1 $\frac{9}{16}$ Light Distribution: Asymmetric  Weight (kg): 0.11  Weight (lbs): 0.25  Fixture Finish: SSR / BKV / CWI / CRY / HAB / LAG / UFT / ITA / RUA / RUR /   | Depth (mm): 35                    |
| Min. Recessing Depth (mm): 40 Min. Recessing Depth (in): 1 % <sub>16</sub> Light Distribution: Asymmetric Weight (kg): 0.11 Weight (lbs): 0.25 Fixture Finish: SSR / BKV / CWI / CRY / HAB / LAG / UFT / ITA / RUA / RUR /   | Height (in): $2\frac{1}{16}$      |
| Min. Recessing Depth (in): 1 % <sub>16</sub> Light Distribution: Asymmetric Weight (kg): 0.11 Weight (lbs): 0.25 Fixture Finish: SSR / BKV / CWI / CRY / HAB / LAG / UFT / ITA / RUA / RUR /   | Depth (in): $1\frac{3}{8}$        |
| Light Distribution: Asymmetric Weight (kg): 0.11 Weight (lbs): 0.25 Fixture Finish: SSR / BKV / CWI / CRY / HAB / LAG / UFT / ITA / RUA / RUR /  | Min. Recessing Depth (mm): 40     |
| Weight (kg): 0.11 Weight (lbs): 0.25 Fixture Finish: SSR / BKV / CWI / CRY / HAB / LAG / UFT / ITA / RUA / RUR /   | Min. Recessing Depth (in): 1 % 16 |
| Weight (lbs): 0.25 Fixture Finish: SSR / BKV / CWI / CRY / HAB / LAG / UFT / ITA / RUA / RUR /   | Light Distribution: Asymmetric    |
| Fixture Finish: SSR / BKV / CWI / CRY / HAB / LAG / UFT / ITA / RUA / RUR /  | Weight (kg): 0.11                 |
|  | Weight (lbs): 0.25                |
|  |                                   |

Fixture Material: Aluminum

#### **ELECTRICAL**

Lamp Type: LED (Zhaga Standard) Input Wattage (W): 2.2 Total Output Wattage (W): 2 Dimming: 0-10V Dimming / Phase Dimming (120Vac Only) Driver Included: No Driver Location: Remote Driver Type: Constant Current - 120 / 277Vac Input Voltage (V): 120 - 277 Constant Current (MA): 700

MEY / GOH / GUM / CHC / COM / ABZ / JAG / OBR / MOS / ROR

Number of LEDs: 1 Color Temperature (°K): 2700 / 3000 / 4000 Max. Delivered Lumen (lm): 80 / 80 / 90 Nominal Lumen (lm): 144 CRI: >90 CRI Lamp Life (hrs): 50000

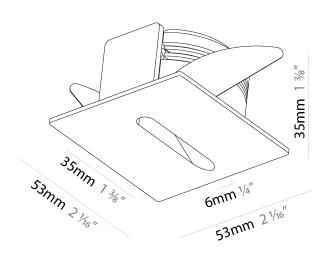
#### OPTICAL

#### RATINGS AND CERTIFICATIONS

Certified By: Certified for North American Standards IP rating: IP20

| PROJECT   |  |
|-----------|--|
| TYPE      |  |
| SPECIFIER |  |
| QUANTITY  |  |
| DATE      |  |







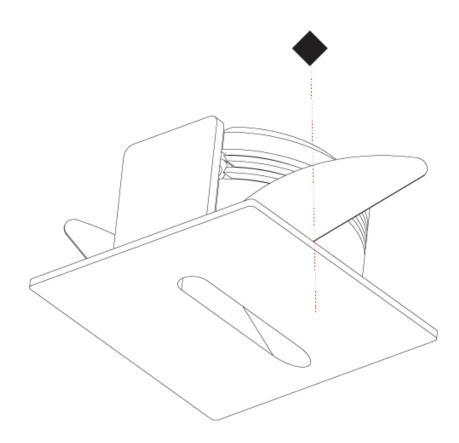
Page 5/10



# **DELIGHT LOLLIPOP SQUARE RECESSED**

A35694-

| PROJECT   |   |
|-----------|---|
| ГҮРЕ      | _ |
| SPECIFIER | _ |
| QUANTITY  | _ |
| DATE      | _ |







# **DELIGHT LOLLIPOP SQUARE WIDE RECESSED**

| A35695- |  |
|---------|--|
|---------|--|

| Color       | Finishes  |
|-------------|-----------|
| Temperature | (Diamond) |

1.To build a product code in our configurator select the specify button on the base model # product page

2. To build a manual product code on this datasheet choose from the options listed below in blue font and add the suffix to the base model #

#### **GENERAL**

| Series: Delight                         |  |
|---|--|
| Subseries: Delight Lollipop Square Wide |  |
| Brand: Prolicht                         |  |
| Division: Architectural                 |  |
| Mounting Type: Recessed                 |  |
| Mounting Location: Wall                 |  |
| Subcategory: Step Light                 |  |

| Division: Architectural   |
|---|
| Mounting Type: Recessed   |
| Mounting Location: Wall   |
| Subcategory: Step Light   |
| PHYSICAL  |
| Shape: Square   |
| Length (mm): 53   |
| Length (in): 2 1/4  |
| Height (mm): 53   |
| Depth (mm): 35  |
| Height (in): 2 1/4  |
| Depth (in): $1\frac{3}{8}$  |
| Min. Recessing Depth (mm): 40   |
| Min. Recessing Depth (in): 1 % 1  |
| Light Distribution: Asymmetric  |
| Weight (kg): 0.11   |
| Weight (lbs): 0.25  |
| Fixture Finish: SSR / BKV / CWI / CRY / HAB / LAG / UFT / ITA / RUA / RUR / MIC / FTG / MYG / TWT / LOD / PUS / FRO / FUP / KIA / POP / BLS / SPG / |

MEY / GOH / GUM / CHC / COM / ABZ / JAG / OBR / MOS / ROR

Fixture Material: Aluminum

#### **ELECTRICAL**


Lamp Type: LED (Zhaga Standard) Input Wattage (W): 2.2 Total Output Wattage (W): 2 Dimming: 0-10V Dimming / Phase Dimming (120Vac Only) Driver Included: No Driver Location: Remote Driver Type: Constant Current - 120 / 277Vac Input Voltage (V): 120 - 277 Constant Current (MA): 700

Number of LEDs: 1 Color Temperature (°K): 2700 / 3000 / 4000 Max. Delivered Lumen (lm): 150 / 160 / 170 CRI: >90 CRI Lamp Life (hrs): 50000

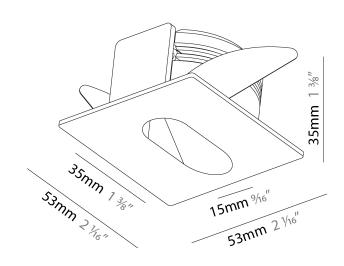
## OPTICAL

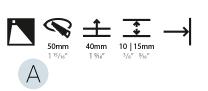
#### **RATINGS AND CERTIFICATIONS**

Certified By: Certified for North American Standards IP rating: IP20







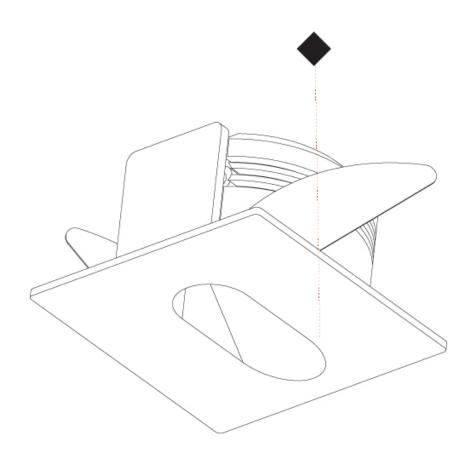




# **DELIGHT LOLLIPOP SQUARE WIDE RECESSED**

A35695-

| PROJECT   |   |
|-----------|---|
| ГҮРЕ      | _ |
| SPECIFIER | _ |
| QUANTITY  | _ |
| DATE      | _ |







### **DELIGHT**

| PROJECT   |  |  |  |
|-----------|--|--|--|
| TYPE      |  |  |  |
| SPECIFIER |  |  |  |
| QUANTITY  |  |  |  |
| DATE      |  |  |  |

#### **Fixture Finish**



Digital: Not all screens are calibrated the same, and therefore, colors will appear differently betwee Physical: When texture is involved, there will be variations in color, character and tone within a pro



and between product families.



# **DELIGHT**

| PROJECT   |
|-----------|
| TYPE      |
| SPECIFIER |
| QUANTITY  |
| DATE      |
|           |

# **LEGEND**

| <u></u>       | floor-mounted  | ¥         | pivotable  | ⊛                | special LED (upon request) RGB, RGBW, tunable, gold+, meat+, art+, fashion+                    |
|---------------|--|-----------|--|------------------|--|
| 7             | wall and ceiling: recessed and surface mounted               | S         | rotating   | 0                | warm dim / natural dimming LED   |
| $\uparrow$    | ceiling-mounted and wall-mounted                             | Œ         | illuminate tilted  | 0                | rechargeable battery powered   |
| $\rightarrow$ | wall-mounted   | I         | color of suspension cable                                    | In-sec           | fixture with natural vivid LED (upon request)  |
| Y             | omni-directional light distribution                          | <b>←…</b> | length of suspension cable                                   | CRI              | color rendering index  |
|               | direct light distribution                                    |           | reflector degree selection                                   | (K)              | color temperature  |
|               | direct/indirect light distribution                           | s s       | super spot   | LM               | lumen (luminous flux)  |
| Y             | indirect light distribution                                  | *         | lens   | ₩                | efficacy (lumens per watt)   |
|               | asymmetric light distribution                                | 8         | lens pack  | UGR              | Unified Glare Rating (UGR) range from 5-40   |
| Ā             | aura light distribution                                      | 0         | shine ring   | *                | marine grade (AISI 316 stainless steel)  |
| R             | round wall or ceiling cut-out                                | $\odot$   | integrated shine ring with diffuser                          | 30               | walk on  |
| Z)            | square wall or ceiling cut-out                               |           | free individual colors 01-29                                 | <b>9</b>         | drive on   |
| 4             | the supplied jig specifies the cutout dimensions             | 0         | individual colors: 00 (free of charge), 01-25 (extra charge) | DSC              | Dark Sky Compliance  |
| <b>□+,</b> +  | minimum distance (meters) lamp - object                      | <b>♦</b>  | luminaire part to be colored (F1)                            | Ġ                | Americans with Disabilities Act (less than 4" off the wall located between 27"-84" from floor) |
| $\hat{\pm}$   | recessed depth   | lack      | luminaire part to be colored (F2)                            |                  | lamp protected against explosion   |
| <b>1</b>      | ceiling thickness in mm                                      |           | luminaire part to be colored (F3)                            | (A)              | blown glass using traditional methods by master glass blower                                   |
| 1             | ceiling thickness selection                                  |           | luminaire part to be colored (F4)                            | <b>(</b> )       | acoustic material  |
|               | dimmable DP (phase), DV (0-10V), DD (dali), DS (step-dim)    |           | luminaire part to be colored (F5)                            |                  | protection class I, protection insulation  |
| <u>چې</u>     | included or excluded LED driver/transformer/<br>control gear | •         | color of 3-circuit adaptor                                   |                  | protection class II, protection insulation   |
| 8             | separately switchable  | $\odot$   | indirect diffuser  |                  | ETL Certified to UL and CSA Standards  |
| <b>9</b>      | sensor   | 0         | direct diffuser  | շ <b>(Մ</b> ) սո | UL Certified to UL and CSA Standards   |
|               | remote control   | 0         | ball-proof (upon request)                                    | <b>(1)</b>       | CSA Certified to UL and CSA Standards  |
| J             | available upon request                                       | 9         | accessory  | $(\mathbf{Z})$   | Certified for North American Standards   |

### **IP RATING**

| IP20 | protected against ingress of solid bodies greater than 12.5mm (finger)  |
|------|---|
| IP33 | protected against ingress of solid bodies greater than 2.5mm<br>protected against sprays of water up to 60 degrees from the vertical (rain)   |
| IP40 | protected against ingress of solid bodies greater than 1mm (wire) no protection against the ingress of moisture                               |
| IP43 | protected against ingress of solid bodies greater than 1mm (wire) protected against sprays of water up to 60 degrees from the vertical (rain) |
| IP44 | protected against ingress of solid bodies greater than 1mm (wire) protected against water splashed from all directions                        |
| IP54 | protected against limited ingress of dust (wet rooms/covered outdoor areas) protected against water splashed from all directions              |
| IP65 | protected against ingress of dust protected against jets of water   |
| IP66 | protected against ingress of dust<br>protected against powerful jets of water or heavy seas   |
| IP67 | protected against ingress of dust<br>protected against immersion of water between 15cm - 1m for 30 minutes                                    |
| IP68 | protected against ingress of dust<br>protected against immersion of water under pressure for long periods                                     |

### **IK RATING**

above the surface)

| IK02 | above the surface)  |
|------|---|
| IK03 | protected against 0.35 joules impact (equivalent to 0.25kg mass dropped from 140mm above the surface) |
| IK04 | protected against 0.5 joules impact (equivalent to 0.25kg mass dropped from 200mm above the surface)  |
| IK05 | protected against 0.7 joules impact (equivalent to 0.25kg mass dropped from 280mm above the surface)  |
| IKO6 | protected against 1 joules impact (equivalent to 0.25kg mass dropped from 400mm above the surface)    |
| IK07 | protected against 2 joules impact (equivalent to 0.5kg mass dropped from 400mm above the surface) $$  |
| IK08 | protected against 5 joules impact (equivalent to 1.7kg mass dropped from 300mm above the surface)     |
| IK09 | protected against 10 joules impact (equivalent to 5.0kg mass dropped from 200mm above the surface)    |

protected against 20 joules impact (equivalent to 5.0kg mass dropped from 400mm above the surface)

protected against 0.14 joules impact (equivalent to 0.25kg mass dropped from 56mm

protected against 0.2 joules impact (equivalent to 0.25kg mass dropped from 80mm